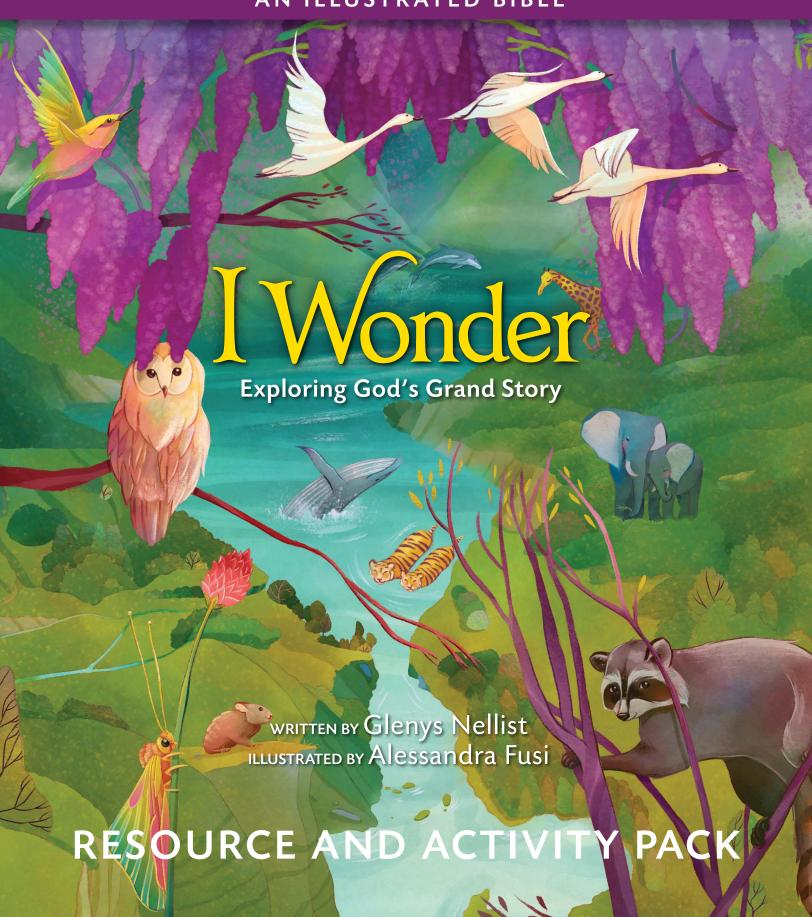
#### AN ILLUSTRATED BIBLE



# I Wonder: Exploring God's Grand Story Resource and Activity Pack

#### INTRODUCTION

The resources and activities contained in this pack are designed to be used by parents or children's ministry leaders.

They are based on using the Storybook Bible:

I Wonder: Exploring God's Grand Story by Glenys Nellist.

#### INCLUDED IN THIS RESOURCE PACK:

- Signed printable bookplates.
  - Bookmarks.
- I Wonder Conversation Cards.
  - Bible Character Templates.
    - Creation Lesson Plan.
- Activities for Younger Children.
  - Activities for Older Children.

#### WHAT YOU NEED:

- I Wonder: Exploring God's Grand Story by Glenys Nellist
  - White Cardstock
    - White Paper
      - Scissors
        - Glue
    - Hole Punch
      - Ribbon

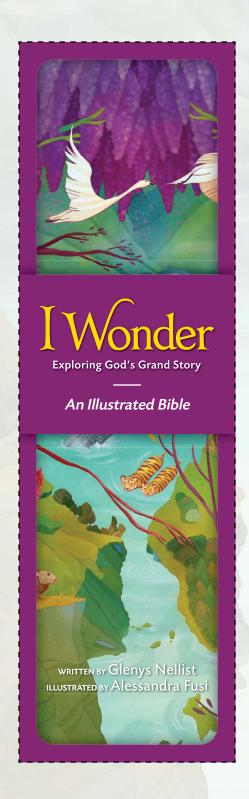
# Bookplate

Print on paper, cut out and glue inside the Presentation page.



# Bookmarks


Print on cardstock and cut out or make your own using the template on the next page.








# Make Your Own Bookmark


Print on cardstock. Color, cut out, punch a hole where indicated and tie a ribbon through.













Print the 40 I Wonder Conversation Cards on cardstock. Cut them out and place them in your own box OR make and decorate the one on p.14. Use the cards to encourage conversations during mealtimes, on car rides or at family time.

## I Wonder...

When you have come close to God...

## I Wonder...

How God can see everyone in the whole world...

## I Wonder...

If God has a favorite animal...

## I Wonder...

Who God is...

#### I Wonder...

If God has a favorite color, what that might be...

## I Wonder...

How God feels when something bad happens...

## I Wonder...

What you did this week to make God smile...

## I Wonder...

If God ever sleeps...

I Wonder...

If God ever feels afraid...

I Wonder...

What makes God happy...

I Wonder...

If you have to pray aloud for God to hear you...

I Wonder...

If God can see in the dark...

I Wonder...

What makes God sad...

I Wonder...

Why God made the world...

I Wonder...

How God might communicate with me if I can't hear God's voice...

I Wonder...

How big God's hands are...

I Wonder...

If there are any places where I wouldn't find God...

I Wonder...

What God looks like...

I Wonder...

What God's voice sounds like...

I Wonder...

What it would have been like to hear Jesus teaching...

I Wonder...

If God ever feels angry...

I Wonder...

What makes God smile...

I Wonder...

If God cries...

I Wonder...

If God can understand all the languages in the world...

## I Wonder...

How you know that God loves you...

## I Wonder...

How you see God working in others...

## I Wonder...

How you share God's love with others...

## I Wonder...

How God feels when you pray...

## I Wonder...

Where/how you see God at work in you...

## I Wonder...

How you see God's love in others...

## I Wonder...

How it feels to know God listens when you speak to God...

## I Wonder...

Who reminds you of God...

## I Wonder...

How it feels to know that God knows your name...

## I Wonder...

How you experienced God this week...

## I Wonder...

If there is anywhere in the world that needs our prayers today...

## I Wonder...

When God felt far away this week...

## I Wonder...

Who you will share God's love with this week...

## I Wonder...

What part of God's creation you would like to know more about...

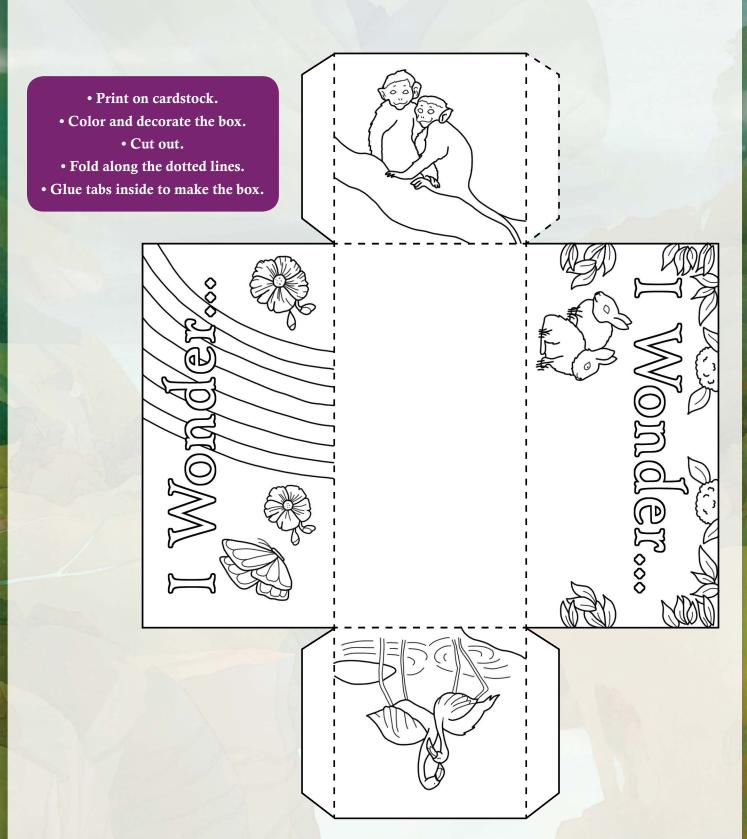
## I Wonder...

Who showed you God's love this week...

## I Wonder...

What reminds you of God's presence and love...

<sup>\*</sup>With special thanks to Kathy Pittenger and Sue Sundheimer for their contribution, and Tanya Marie Eustace Campen for questions 34-40, reproduced with permission from her book, Holy Work With Children: Making Meaning Together.



# Exploring the Creation Story

The following lesson can be used with any age and any number of children. It is based on a simple three-step Montessori style, whereby the teacher reads the story, there is a time of reflection and wonder, and then children are invited to participate in an activity or station of their choosing. The idea is that children are not directed but are free to be creators themselves as they choose their own response to the story. This simple lesson template could be used for any of the 30 Bible stories.

#### PREPARATION:

You will need to organize several different stations around the room. Some ideas might be:

- A reading area consisting of different Bibles, bookmarked with the Creation story, or
  picture books relating to Genesis 1. You could also include visuals of the Creation
  story in this area.
- A sensory station, consisting of sand in plastic trays or on baking trays. Simple tools for pouring, scooping, or shaping are optional.
- An art station with paints, crayons, and markers.
- Playdough table.
- A listening station with headphones, where children can listen to sounds of the ocean, nature sounds, or music such as Vivaldi's four seasons.
- 'Make Your Own Creation Scene' station with glue, scissors and the Creation background and animal sheets that are included after this lesson.
- A Prayer Station, with battery operated tealights and a prayer box. Provide paper so that children can write or draw their own prayers.

- 1. Gather the children in a circle, or seat them in front of you. Ask them to close their eyes as you read p.10 of the I Wonder Bible and the first line of p. 12. Then ask them to open their eyes.
- 2. Continue reading the rest of the story, making sure that the children can see the pictures.
- 3. When the story is finished, say something like: *Now, let's have some wondering, quiet time. I'm going to ask some questions, but you don't have to answer them aloud. You can just think about them.*
- 4. Read the I Wonder questions slowly, giving the children time to ponder. If they respond verbally, that's fine, but silence is good too!
- 5. Say: Let's thank God for this wonderful world. Invite one of the children to pray, say your own simple prayer, or say a corporate prayer, inviting those children who are comfortable to name one thing God created. You begin by saying: Thank you, God, for the amazing world you created. We thank you for \_\_\_\_\_\_ (let the children name what they are thankful for.)
- 6. Let the children choose which station they would like to go to in response to the story.

# Make Your Own Creation Scene

Print the pictures on adhesive or regular paper. Cut them out. Glue them onto the next pages to make your own Creation scene.





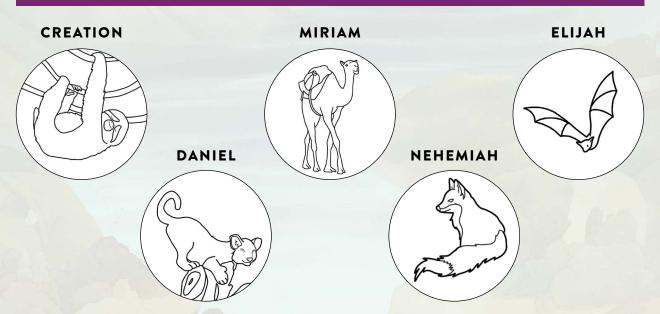


# Activities for Younger Children

#### ANIMAL SEEK & FIND!

There are lots of animals in this Bible! Can you name the ones below? They are all hiding in the pages. Use the story titles to help you find them, then color them in. Draw a circle round your favorites. Check the answer key to see if you're right.

#### Hiding in the Old Testament:



#### Hiding in the New Testament:



BONUS QUESTION: CAN YOU FIND THE ANIMAL HIDING ON P. 115?

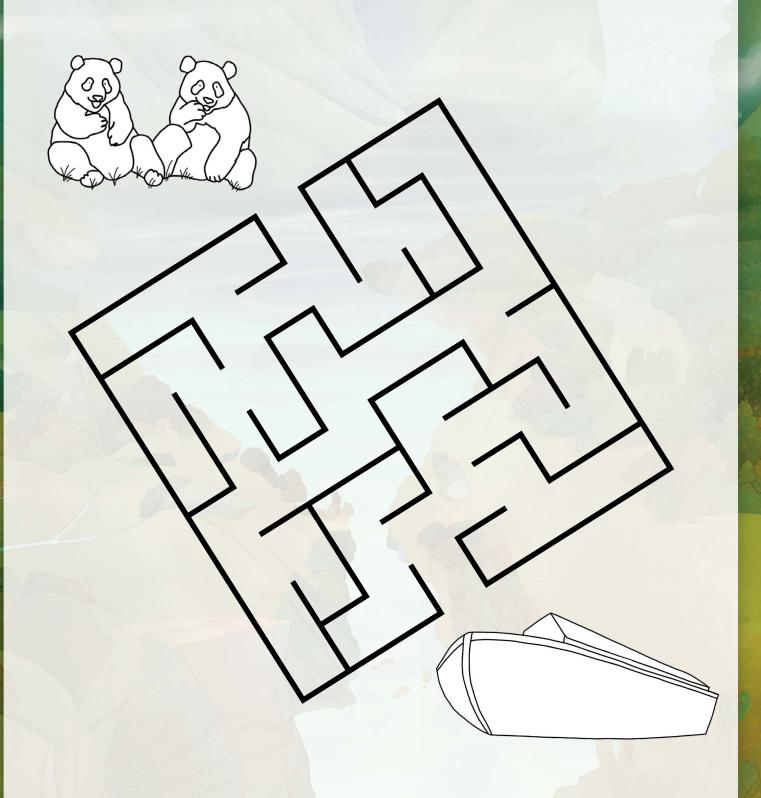
#### THE SON WHO CAME HOME

Fill in the missing words from this story Jesus told. Then color the pictures in.
One day a He took all his
with him. His was He stood on the
, put his hand over his and watched his H
go. The H went to a far away and spent all his
. He had no . He had to eat the
food. All the time the H H was gone, his   Still stood on the
with his hand over hislooking for his
The H H was gone for a long . One
day the His in ran down
the and gave him a big He was so
that his h was 即即

NOW LOOK AT THE PICTURES OF THIS STORY ON P 144-149. WHICH ONE IS YOUR FAVORITE? WHY?

#### **NOAH'S ARK MAZE**

Oh, no! The pandas can't find their way to the ark! Can you help them? Don't forget to color the pictures in.



# Activities for Older Children

**BIBLE CHARACTER CROSSWORD** 



#### Across

- 2. I hid in a cave. (p 80)
- 4. I'm married to Abraham (p 28)
- 6. My name used to be Saul. (p186)
- 8. I helped the Israelite spies in Jericho. (p 58)
- 12. I built the ark. (p 22)
- **13.** I was the first person to see Jesus alive after he'd died. (p 182)
- **16.** I was a tax collector before following Jesus. (p124)
- 17. I'm Moses' sister (p 52)
- 18. I'm the king with the quivering quill. (p 99)

#### Down

- 1. I'm the first woman. (p 16)
- 3. I baptized Jesus (p 114)
- 5. I stayed with my mother-in-law. (p 66)
- 6. I walked on water like Jesus! (p 171)
- 7. I'm Mary's cousin (p 110)
- 9. I'm one of Jesus' disciples. (p 165)
- 10. I'm the mother of Jesus. (p 113)
- 11. I'm the angel who flew down to Nazareth. (p 108)
- 12. I rebuilt the walls of Jerusalem. (p 104)
- 14. I cheated my brother. (p34)
- **15.** I started the first Christian meeting place in my home. (p 189)

#### BIBLE CHARACTERS WORDSEARCH

F 0 Т Н S F Υ Α R О Н U С D R С Ε G В Т Т S Κ Α Ν D R Ε W M Т S Ζ I M U F Ε Ρ U Τ Х E Ε Т R Κ Q Ι Υ Α Α L Χ Ρ Ε Ε Ε ٧ M Ι D Ι Q L 0 Ν R ٧ K J Α Α С В Т С R F Ζ ٧ ٧ Ν ı Н Υ Ρ Υ W Ε D S Ρ R Ζ Μ R C ı Н Α Α Н 0 L D Ν W 0 В D Q Υ ı U D J S L Α J U Ν U Ν L Х Κ Υ S Ρ Т В L L G В R Υ Т Α I В G I Α Ν Ρ Ρ U D L Ε Α Н J В Ν L 0 Μ Н Α J I L Ε W W Н Α Ν S Т Н Ε U Μ I Ζ F Ε Ρ В Н Н Α Α 0 Н Ν L Α Q L V R Н Ε Н В Н Ε Ζ Н Ε Α Ε Ν M В Α Α Α Α Т ٧ Т W Υ Ν W Μ J R Α Н R Ε Т Ε Ρ Τ Ε 0 Τ ı Ε W S Ν L ٧ Υ Α W ı Υ Κ Υ Υ W Τ Ν Q Ζ G В U Α L ٧ Ν Ν L В Α Α С R С С С Τ Н G G Ε R Q ٧ L В Н F M R Ζ Х Т G Q M Α M ı ı Α M Т Ν M 0 Н Ζ Κ Ζ M Q Ρ Κ Ν G Α В R Ε L J

JOHN THE BAPTIST

NOAH

**ELIZABETH** 

DARIUS

**PETER** 

**ELIJAH** 

**MATTHEW** 

**EVE** 

ANDREW

**JACOB** 

RUTH

**NEHEMIAH** 

PAUL

MARY

MARY MAGDALENE

SARAH


**GABRIEL** 

RAHAB

LYDIA

**MIRIAM** 







#### **BIBLE LANDS SCRAMBLE**

Did you know that most of the places named in the Bible are still there today? Unscramble the following 15 places named in the Bible. (Only use the page numbers if you really need to!) Then take all the letters in bold and unscramble them to find one of the most famous places in the Bible.

TPEYG (P48)	
HZNRTAAE (P 108)	
VRRIE LEIN (P 53)	
BMAO (P 64)	
NGAERD FO SEEEHTGAMN (P 178)	
NNAAAC (P 58)	
NNVHEIE (P 88)	
PCEMUAARN (P 150)	
LLVYEA FO HLEA (P 73)	
LBTHEEMEH (P 112)	/
TREEERMNADINA ESA (P 90)	
OHJCEIR (P 59)	
IREVR ANDORJ (P115)	
DRE EAS (P 52)	
KALE ELLEAIG (P 122)	

ONE OF THE MOST FAMOUS PLACES IN THE BIBLE IS: \_ \_ \_ \_ \_



CHALLENGE: CAN YOU NUMBER THE PLACES 1-15 IN ALPHABETICAL ORDER?

CHECK THE ANSWER KEY TO SEE IF YOU'RE RIGHT!

# Answer Key

#### **ANIMAL SEEK & FIND!**

#### Hiding in the Old Testament:

Sloth Camel Bat Lion Cub Fox

#### Hiding in the New Testament:

Donkey
Dove
Bird
Pig
Rooster

Bonus Question: The animal hiding on p. 115 is a *locust* or grasshopper!

#### **MAZE**



# Answer Key

#### **CROSSWORD**



#### WORDSEARCH

											1						
F	0	Т	Н	S	F	Υ	Α	R	0	Н	U	С	D	R	С	Е	G
В	Т	Т	S	K	Α	Ν	D	R	Е	W	М	Ι	S	Z	Ι	1	М
Т	L	R	K	U	F	Е	Р	Q	U	Т	Χ	Е	Ι	Е	Υ	Α	Α
J	Ε	٧	М	Χ	1	Р	D	Е	1	Е	Q	L	0	Ν	R	٧	κ
А	Α	С	В	Т	С	R	F	Z	٧	V	Ν	П	Н	Υ	Р	Υ	W
С	Е	1	н	D	S	Α	Α	Р	Н	R	0	z	М	L	D	Ν	R
0	W	В	D	Q	Υ	1	U	D	J	s	L	А	J	U	N	U	N
В	L	Χ	K	Υ	s	Р	Т	В	L	L	G	В	R	Υ	Т	Α	
В	G	1	Α	N	L	N	Р	Р	U	D	L	E	Α	Н	0	М	J
н	Α	J		L	E	W	W	Н	А	N	S	Т	Н	Е	U	М	미
А	٧	F	Α	0	Е	Н	N	L	Р	В	Н	Н	Α	Q	٧	L	z
R	Н	Ν	Е	Н	В	Н	Е	М	Z	Н	Е	Α	В	Α	Α	Е	Α
А	1	٧	Т	W	Υ	N	W	М	J	R	Α	Н	R	Е	Τ	Е	Р
s	N	T	L	٧	Ε	Υ	Α	W	1	Υ	K	0	Т	I	Е	W	Υ
Υ	Α	w	Т	N	Q	Z	G	В	U	Α	L	٧	N	N	Α	L	В
М	R	Q	V	С	R	С	С	С	Т	L	Н	G	G	В	Н	F	E
Q	М	Α	М		R		Α	М	T	Z	Χ	Т	Ν	G	М	0	Н
K	Z	ı	М	Р	Q	Р	K	N	Z	G	Α	В	R		Ε	L	J


# Answer Key

#### **BIBLE LANDS SCRAMBLE**

		Alphabetical order:
TPEYG (P48)	EGYPT	4
HZNRTAAE (P 108)	NAZARETH	10
VRRIE LEIN (P 53)	RIVER NILE	14
BMAO (P 64)	MOAB	9
NGAERD FO SEEEHTGAMN (P 178)	GARDEN OF GETHSEMANE	5
NNAAAC (P 58)	CANAAN	2
NNVHEIE (P 88)	NINEVEH	11
PCEMUAARN (P 150)	CAPERNAUM	3
LLVYEA FO HLEA (P 73)	VALLEY OF ELAH	15
LBTHEEMEH (P 112)	BETHLEHEM	1
TREEERMNADINA ESA (P 90)	MEDITERRANEAN SEA	8
OHJCEIR (P 59)	JERICHO	6
IREVR ANDORJ (P115)	RIVER JORDAN	13
DRE EAS (P 52)	RED SEA	12
KALE ELLEAIG (P 122)	LAKE GALILEE	7

One of the most famous places in the Bible is: JERUSALEM


# Explore the Bible with Glenys Nellist



Love Letters from God \$16.99




Snuggle Time Bible Stories \$9.99



'Twas the Morning of Easter \$17.99



'Twas the Evening of Christmas \$17.99



'Twas the Season of Advent \$19.99



Glenys Nellist was born and raised in a little village in northern England. Her writing reflects a deep passion for bringing the Bible to life for young children. She lives in Dearborn, Michigan, with her husband, David. Find Glenys online: glenysnellist.com

